
# Toronto's Empirically Based Early Childhood Education and Care Accountability System

ANNE HEPDITCH, CITY OF TORONTO

## Assessment for Quality Improvement (AQI)

- Set of Universal quality standards
- Canada's only validated QRIS proven to measure program quality
- Evidence based
- Supports quality and pedagogical practices
- Use the assessment outcomes for planning and quality improvement



DITORONIO

### AQI's role in supporting quality

#### <u>AQI</u>

Not a checklist

Measures quality regardless of philosophy

Standard quality indicators that supports How Does Learning Happen, Pedagogy

Licensing measures functional quality; AQI measures process

Critical component is assessment of interactions

#### **Benefits**

Set of criteria measuring across Auspice


Regardless of your policies regarding profit and non-profit, treats all operators the same

Allows you to compare and respond strategically based on empirical data

Ensures all children have benefit from quality learning environments that support positive child outcomes

Other municipalities using AQI so children across 4 municipalities have similar quality experiences - children

### AQI: Quality Rating Improvement System









Early Learning and Care Assessment for Quality Improvement Farly Learning and Care Assessment for Quality Improvement Learning and Care Assessment for Quality Improvement Schnolage Early Learning and Care Assessment for Quality Improvement

# Other quality measures




Early Learning and Care Assessment for Quality Improvement





# Striving for quality

- Annual assessments
- Short and long-term goal setting
- Reflective conversations
- Ongoing coaching and mentoring by assigned city staff
- Capacity building
- Quality ratings published online



**MTORONTO** 

### Published Quality Ratings

#### **Program Offerings and Quality Ratings**

Early Years Programs	Capacity	Vacancy*	Quality Rating
Infant	10	No	<u>4.92</u> / 5
Toddler	10	No	<u>4.75</u> / 5
Preschool	16	No	<u>4.73</u> / 5

<sup>\*</sup> Vacancies change regularly. Please contact centre for the most current information.

#### **Centre Contact**

### Using the results from these Assessments

#### The quality assessment outcomes:

- Informs Children's Services professional learning plan:
  - City staff
  - Sector stakeholders
- Supports strategic direction
- Informs the sector about continuous quality improvement
- Supports families to make informed decisions related to their child care choice



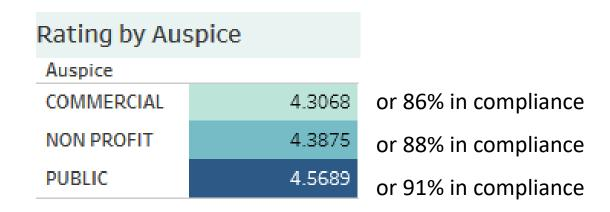
### What does the data tell us?

67% of child care centres met minimum quality requirements prior to publishing the results online. One year later that increased to over 90% of programs.

### Average quality ratings - 2017

Rating by Aus	spice	
Auspice		
COMMERCIAL	4.2048	or 84% in compliance
NON PROFIT	4.1288	or 82% in compliance
PUBLIC	4.5422	or 91% in compliance

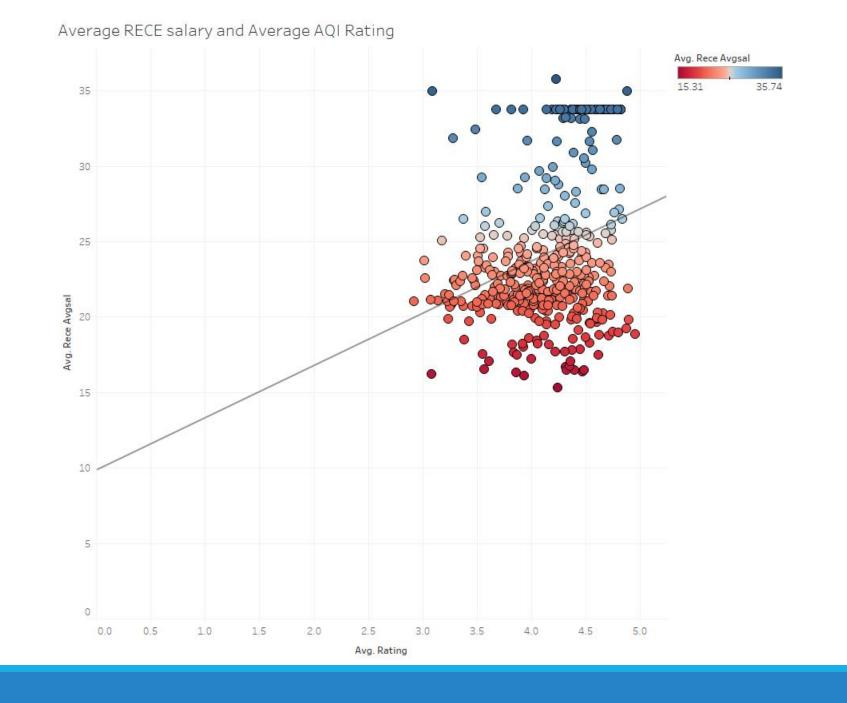
Overall ratings



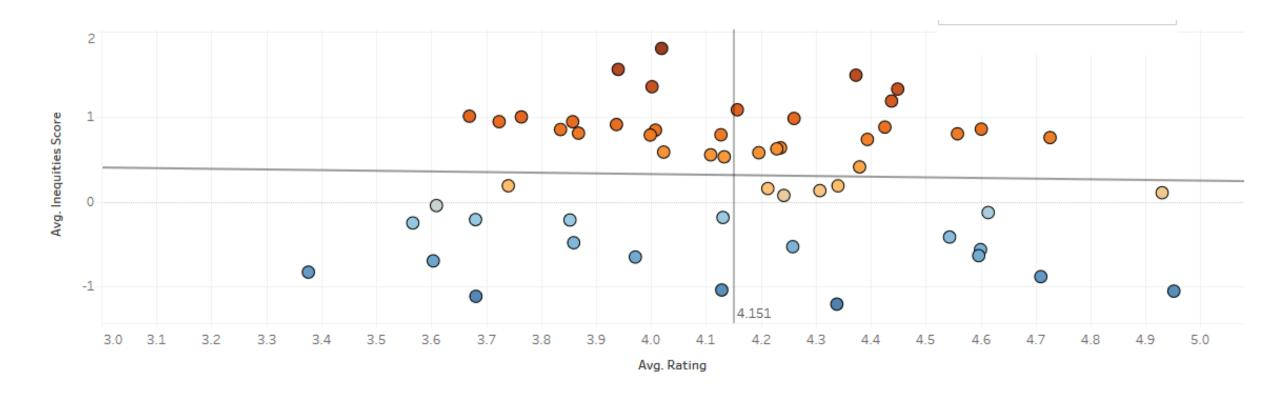
Interactions only ratings

### Quality Ratings Deeper Dive

- Budgets will ask to increase program supplies, training etc.
- Robust professional learning strategy informed by results
- Pay of ECE and impact on quality, commercial pay lower ratings lower



# Inequities & Quality



What do we need to do to ensure all families have access to high- quality early learning programs?

Invest in highquality early learning programs

